Super High Energy Series

Nickel-Metal Hydride VH D 9500 XP

The Super High Energy series has been improved with Saft Ni-MH D cell, VH D 9500 XP.

The suffix "XP" stands for eXtended Power and illustrates the higher power capability of the VH D 9500 XP. This new cell is able to sustain discharge rates as high as 70 Amp compared to 50 Amp max for the existing cell. The XP technology combines the latest technical innovations developed for the power tool and mobility markets as well as for other professional appliances.

To meet customers' requirements, Saft provides custom-designed and standardized battery packs and electronic monitoring systems.

For your battery design and system needs, please contact Saft's engineers.

Applications

- Electric bicycles, wheelchairs and medical carts
- Professional lighting
- · Lawn and gardening tools
- Vacuum cleaners
- Military equipment

Main advantages

- Super high capacity
- Quick and fast charge
- High power capability
- Excellent cycling performance
- Good storage ability

Technology

- · Foam positive electrode
- Metal-hydride negative electrode



Electrical characteristics	
Nominal voltage (V)	1.2
Typical capacity (mAh)*	9500
IEC minimum capacity (mAh)*	9000
IEC designation	HRH 33/62
Impedance at 1000 Hz (m Ω)	3

^{*} Charge 16 h at C/10, discharge at C/5.

Dimensions	
Diameter (mm)	32.15 ± 0.10
Height (mm)	58.2 ± 0.4
Top projection (mm)	1.4 ± 0.4
Top flat area diameter (mm)	5.6
Weight (g)	168

Dimensions are given for bare cells.

Charge conditions					
Rate	Time (h)	Temp. (°C)	Charge current (mA)		
Fast	2-3	0 to + 35	up to 5000		
Standard	16	0 to + 40	900		
Topping	(after a main charge)		300 to 900		
Trickle*	(after a topping)		50 to 300		

End of charge cut-off is requested: dT/dt recommended, -dV acceptable.

^{*} Trickle charge follows fast charge.

Maximum discharge current	
Continuous (A) at + 20°C	70
Peak (A) at + 20°C*	150

^{*} Peak duration: 0.3 second - final discharge voltage 0.6 volt/cell.



Temperature range in discharge

- 10° C to + 40° C

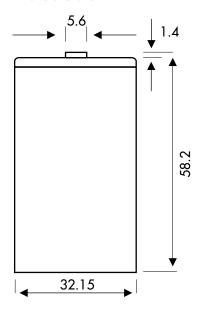
Storage

Recommended: $+ 5^{\circ}\text{C}$ to $+ 25^{\circ}\text{C}$ Relative humidity: $65 \pm 5 \%$

Typical performances

For graphs shown, C is the $\rm IEC_5$ capacity.

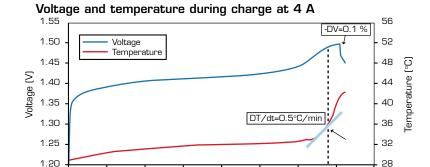
Dimensions are in mm.



Data are given for single cells. Please consult Saft for any use of this cell in other conditions than those given in this data sheet.



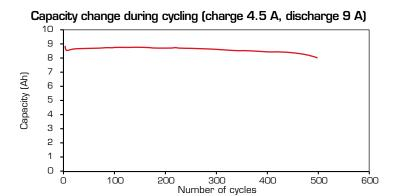
Telephone: +44 (0)191 496 9999 Email: batteries@cellpacksolutions.co.uk Website: www.cellpacksolutions.co.uk



80 Time (min) 100

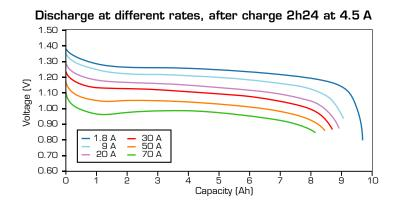
120

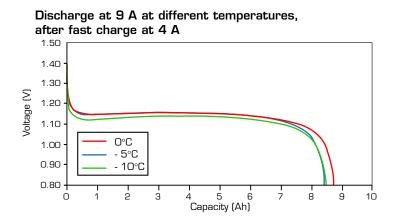
160



20

40





DOC N°11118-2-1207
Data in this document are subject to change without notice and become contractual only after written confirmation by Saft. Photo credits: Saft
Published by the Communication Department
Saft S.A. Stock capital 31.944.000
RCS Bobigny B 383 703 873
Designed by Soyouzgraphic.com

